

6V7AH/C20



4.75mm(.187inch)

3.15mm(.124inch)

Standard Terminal Dimensions

6.35mm(.250inch)

0.8mm(.031inch)

GT range

GASTON GT Range is the most standard and the first generation delicate product which is designed with AGM(Absorbent Glass Mat) technology, high performance plates and electrolyte. The definition of GT is coming from General purpose. Therefore, this range product has possessed various applications for common power backup system.

Application

- · Alarm System
- Cable Television
- Communication Equipment
- Control Equipment
- Security System
- Medical Equipment
- UPS
- Power tools
- Emergency Power System
- Toys

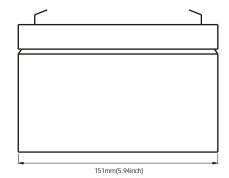
General Features

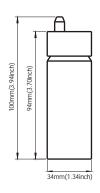
- Sealed and maintenance free operation.
- Non-Spillable construction design.
- ABS containers and covers(UL94HB, UL94V-0) optional.
- Safety valve installation for explosion proof.
- · High quality and high reliability.
- Exceptional deep discharge recovery performance.
- · Low self discharge characteristic.
- Flexibility design for multiple install positions.

Construction

- ComponentRaw material
- PositiveLead dioxide
- NegativeLead
- ContainerABS
- CoverABS
- SealantEpoxy Resin
- Safety valveEPDR

- TerminalCopper
 SeparatorFiber glass
 ElectrolyteSulfuric acid

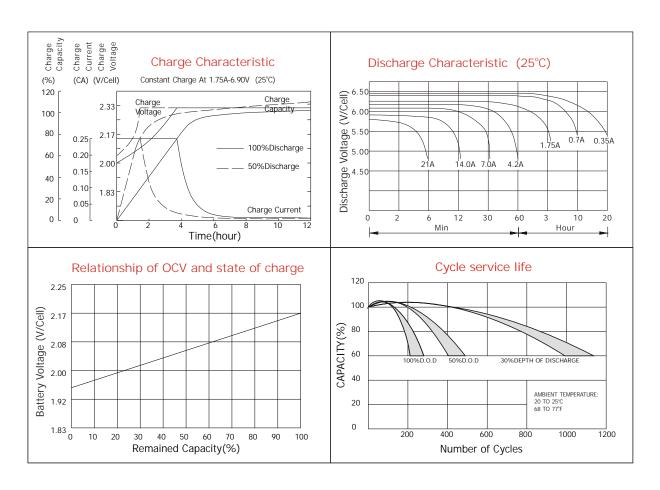






Battery Model	GT 6-7						
Designed Floating Life	5 Years						
Canacity(2E°C)	20HR(0.35A,1.75V)	10HR(0.68A,1.75V)	5HR(1.19A,1.75V)	1HR(4.55A,1.75V)			
Capacity(25°C)	7AH	6.8AH	5.95AH	4.55AH			
Dimonologo	Length	Width	Height	Total Height			
Dimensions	151mm(5.94inch)	34mm(1.34inch)	94mm(3.70inch)	100mm(3.94inch)			
Approx. Weight	1.2Kg (2.64 lbs)						
Internal Resistance	Full charged at 25°C: 0.014 Ohm						
Self Discharge	3% of capacity declined per month at (25°C)						
Capacity Affected	40°C	25°C	0°C	-15°C			
by Temp.(20HR)	102%	100%	85%	65%			
Charge Voltage(25°C)	Cycle	e use	Float use				
Gharge voltage(25 C)	7.2-7.5V(-15mV/ °C)	, max. Current: 2.1A	6.8-6.9V(-10mV/ °C)				





Constant current discharge ratings-amperes at 25°C

F.V/Time	5MIN	10MIN	15MIN	30MIN	1HR	3HR	5HR	10HR	20HR
1.60V	27.0	16.8	12.7	7.73	4.91	2.16	1.32	0.74	0.39
1.67V	25.3	15.9	12.2	7.39	4.85	2.07	1.29	0.73	0.37
1.70V	23.2	15.4	11.9	6.72	4.70	1.94	1.26	0.73	0.37
1.75V	22.8	14.9	11.5	6.38	4.48	1.87	1.24	0.72	0.36
1.80V	20.4	14.2	10.5	5.91	4.19	1.80	1.16	0.71	0.35
1.85V	18.0	13.5	9.41	5.44	3.91	1.73	1.09	0.70	0.34

Constant power discharge ratings-watts at 25°C

F.V/Time	5MIN	10MIN	15MIN	30MIN	1HR	3HR	5HR	10HR	20HR
1.60V	47.4	30.3	23.1	13.9	8.87	3.82	2.23	1.47	0.77
1.67V	45.7	29.6	22.8	13.6	8.81	3.71	2.22	1.47	0.75
1.70V	43.0	29.3	22.7	12.8	8.65	3.54	2.19	1.46	0.74
1.75V	43.3	29.2	22.5	12.4	8.50	3.46	2.17	1.44	0.72
1.80V	39.6	28.8	20.8	11.8	8.01	3.35	2.10	1.42	0.70
1.85V	35.9	27.3	18.9	11.1	7.53	3.25	2.04	1.40	0.67

