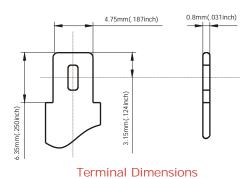


4V10AH/C20





GT range

GASTON GT Range is the most standard and the first generation delicate product which is designed with AGM(Absorbent Glass Mat) technology, high performance plates and electrolyte. The definition of GT is coming from General purpose. Therefore, this range product has possessed various applications for common power backup system.

Application

- · Alarm System
- Cable Television
- Communication Equipment
- Control Equipment
- Security System
- Medical Equipment
- UPS
- Power tools
- Emergency Power System
- Toys

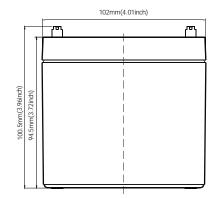
General Features

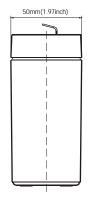
- Sealed and maintenance free operation.
- Non-Spillable construction design.
- ABS containers and covers(UL94HB, UL94V-0) optional.
- Safety valve installation for explosion proof.
- · High quality and high reliability.
- Exceptional deep discharge recovery performance.
- · Low self discharge characteristic.
- Flexibility design for multiple install positions.

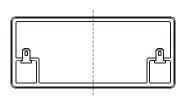
Construction

- ComponentRaw material
- PositiveLead dioxide
 NegativeLead
- ContainerABS
-ABS Cover
- SealantEpoxy Resin
- Safety valveEPDR

- TerminalCopper
 SeparatorFiber glass
 ElectrolyteSulfuric acid

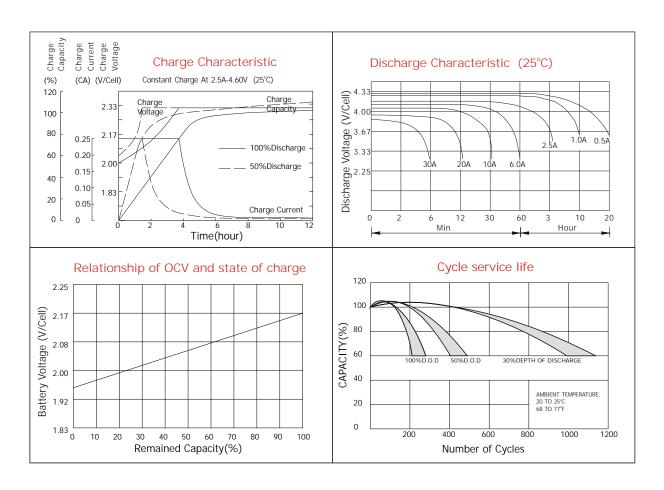






Battery Model	GT 4-10					
Designed Floating Life	5 Years					
Capacity(2F°C)	20HR(0.5A,1.75V)	10HR(0.95A,1.75V)	5HR(1.7A,1.75V)	1HR(6.5A,1.75V)		
Capacity(25°C)	10.0AH	9.5AH	8.5AH	6.5AH		
Dimensions	Length	Width	Height	Total Height		
Dimensions	102mm(4.01inch)	50mm(1.97inch)	94.5mm(3.72inch)	100.5mm(3.96inch)		
Approx. Weight	1.33Kg (2.93 lbs)					
Internal Resistance	Full charged at 25°C: 0.009 Ohm					
Self Discharge	3% of capacity declined per month at (25°C)					
Capacity Affected	40°C	25°C	0°C	-15°C		
by Temp.(20HR)	102%	100%	85%	65%		
Charge Voltage(25°C)	Cycl	e use	Float use			
Charge voltage(25 C)	4.8-5.0V(-10mV/ °C	C), max. Current: 3A	4.54-4.6V(-6mV/ °C)			





Constant current discharge ratings-amperes at 25°C

F.V/Time	5MIN	10MIN	15MIN	30MIN	1HR	3HR	5HR	10HR	20HR
1.60V	39.1	24.3	18.3	11.2	7.11	3.12	1.91	1.07	0.56
1.67V	36.7	23.1	17.6	10.7	7.01	3.00	1.87	1.06	0.54
1.70V	33.6	22.2	17.2	9.72	6.80	2.80	1.83	1.05	0.53
1.75V	32.9	21.5	16.7	9.24	6.48	2.71	1.79	1.04	0.52
1.80V	29.5	20.6	15.1	8.56	6.07	2.60	1.68	1.02	0.51
1.85V	26.0	19.6	13.6	7.88	5.65	2.51	1.57	0.98	0.49

Constant power discharge ratings-watts at 25°C

F.V/Time	5MIN	10MIN	15MIN	30MIN	1HR	3HR	5HR	10HR	20HR
1.60V	68.5	43.9	33.5	20.1	12.8	5.53	3.22	2.09	1.12
1.67V	66.1	42.8	33.1	19.7	12.7	5.36	3.21	2.08	1.08
1.70V	62.3	42.4	32.8	18.5	12.5	5.12	3.17	2.06	1.07
1.75V	62.7	42.2	32.5	17.9	12.3	5.00	3.14	2.04	1.04
1.80V	57.3	41.6	30.1	17.1	11.6	4.85	3.04	2.01	1.01
1.85V	52.0	39.5	27.3	16.0	10.9	4.71	2.94	1.97	0.99

