

# **Terminal Dimensions**



### GT range

GASTON GT Range is the most standard and the first generation delicate product which is designed with AGM(Absorbent Glass Mat) technology, high performance plates and electrolyte. The definition of GT is coming from General purpose. Therefore, this range product has possessed various applications for common power backup system.

#### Application

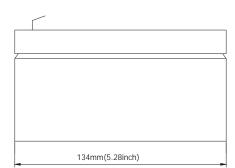
- Alarm System
- Cable Television
- Communication Equipment
- Control Equipment
- Security System

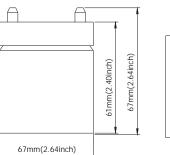
#### **General Features**

- Sealed and maintenance free operation.
- Non-Spillable construction design.
- ABS containers and covers(UL94HB, UL94V-0) optional.
- Safety valve installation for explosion proof.
- High quality and high reliability.
- Exceptional deep discharge recovery performance.
- · Low self discharge characteristic.
- Flexibility design for multiple install positions.

# Construction

- Component ......Raw material
- Positive .....Lead dioxide
  Negative ....Lead
- Container ......ABS
- Cover .....ABS
- Sealant ......Epoxy Resin
- Safety valve .....EPDR







Battery Model	GT 12-3.4						
Designed Floating Life	5 Years						
$O_{\rm res}$ = $(25\%)$	20HR(0.17A,1.75V)	10HR(0.32A,1.75V)	5HR(0.58A,1.75V)	1HR(2.2A,1.75V)			
Capacity(25°C)	3.4AH	3.2AH	2.9AH	2.2AH			
	Length	ngth Width Height		Total Height			
Dimensions	134mm(5.28inch)	(5.28inch) 67mm(2.64inch) 61mm(2.40inch)		67mm(2.64inch)			
Approx. Weight	1.4Kg (3.09 lbs)						
Internal Resistance	Full charged at 25°C: 0.045 Ohm						
Self Discharge	3% of capacity declined per month at (25°C)						
Capacity Affected by Temp.(20HR)	40°C	25°C	0°C	-15°C			
	102%	100%	85%	65%			
Charge Voltage (2E°C)	Cycl	e use	Float use				
Charge Voltage(25°C)	14.4-15.V(-30mV/ °(	C), max. Current: 1A	13.6-13.8V(-20mV/ °C)				

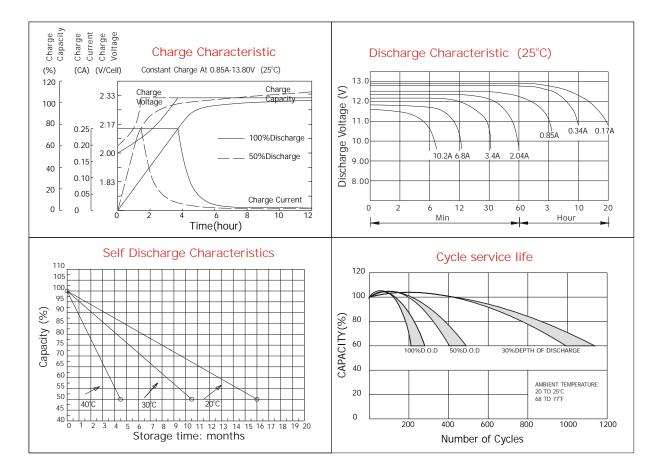
 Power tools Emergency Power System • Toys

• UPS

Medical Equipment







# Constant current discharge ratings-amperes at 25°C

F.V/Time	5MIN	10MIN	15MIN	30MIN	1HR	3HR	5HR	10HR	20HR
1.60V	13.3	8.26	6.23	3.80	2.42	1.06	0.65	0.36	0.19
1.67V	12.5	7.84	6.00	3.64	2.38	1.02	0.63	0.36	0.18
1.70V	11.4	7.56	5.86	3.31	2.31	0.95	0.62	0.36	0.18
1.75V	11.2	7.32	5.67	3.14	2.20	0.92	0.61	0.35	0.18
1.80V	10.0	6.99	5.15	2.91	2.06	0.88	0.57	0.35	0.17
1.85V	8.84	6.66	4.63	2.68	1.92	0.85	0.53	0.34	0.17

## Constant power discharge ratings-watts at 25°C

F.V/Time	5MIN	10MIN	15MIN	30MIN	1HR	3HR	5HR	10HR	20HR
1.60V	23.3	14.9	11.4	6.85	4.36	1.88	1.10	0.73	0.38
1.67V	22.5	14.5	11.2	6.71	4.33	1.82	1.09	0.72	0.37
1.70V	21.2	14.4	11.1	6.28	4.25	1.74	1.08	0.72	0.36
1.75V	21.3	14.4	11.1	6.09	4.18	1.70	1.07	0.71	0.35
1.80V	19.5	14.1	10.2	5.81	3.94	1.65	1.03	0.70	0.34
1.85V	17.7	13.4	9.29	5.44	3.70	1.60	1.00	0.69	0.33